
#### Preschool 1

### **Starry Night**




This spring we learned about Eric Carle and <u>The Very Lonely Firefly</u> became an instant favorite in the classroom. The preschoolers worked very hard decorating fireflies with just the right amount of glitter. As we thought about what we wanted to showcase, the fireflies seemed like an appropriate choice. We then wanted to add to the display and drew inspiration from Vincent van Gogh. Our budding artists then helped to include stars and a bright moon as our final touches to our masterpiece :-)



## **PRESCHOOL 2**

Preschool 2 read Goodnight Gorilla by Peggy Rathmann. We then made animals from the book in our own preschool art style!



# BUGS!


The Preschool 3 children learned about Bugs this Spring. We had an extensive book collection of fiction and non fiction books curated by the librarians at the Children's Room at the Robbins Library. The children studied a photo album with close up photographs of real bugs and played with pretend bugs in water, sand and moon sand. The class was delighted to watch our own caterpillars emerge as butterflies. At the end of the unit the children used materials to create their own unique bug. Oh, Mr. Sun, Sun Mr. Golden Sun Please Shine Down On Me!

Mr. Sun, Sun Mr. Golden Sun Hiding Behind the Trees

These Little Children Are Asking You To Please Come Out So We Can Play With You

> Oh Mr. Sun, Sun Mr. Golden Sun Please Shine Down On Me!

Preschool 4 Class Menotomy Preschool 2018



### PRESCHOOL 5

The students in preschool 5 used a variety of mediums to create fruits and vegetables that correspond to the first letter of their names! Our theme has been fruits, vegetables and healthy eating. Students were encouraged to use any materials they prefer to make their letter fruit. Materials that students chose to use included puffy paint, glue, markers, felt, buttons, and tissue paper.

### UNDER THE DEEP BLUE SEA

Our project is a view from a submarine porthole. The preschoolers used watercolor to paint the paper plates. Then they used ocean stickers and embellishments to decorate it. Finally, they used roller brushes to paint the background to look like the colors of the ocean.

~Preschool 6

