FLUSH WALL PANELS

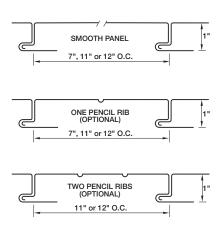
MATERIALS

.032 aluminum 24 gauge steel .040 aluminum* 22 gauge steel*

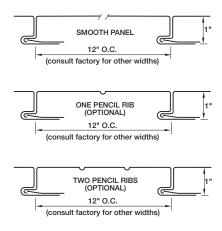
SPECS

7", 11" or 12" O.C. 1" High


FLUSH PANEL



FLUSH PANEL W/ CLIP (OPTIONAL)



^{*}Limited color availability. 12" O.C. has reduced fastening flange. A complete specification is available online at pac-clad.com.



FLUSH PANEL



FLUSH PANEL W / CLIP (OPTIONAL)**

PRODUCT FEATURES

- Leveled for flatness
- Available with up to two pencil ribs
- Rounded interlock leg provides improved flush fit
- ▶ 30-year non-prorated finish warranty
- Panel lengths from 4' to 25'

MATERIAL

- ▶ 43 stocked colors (24 gauge steel)
- ▶ 16 Stocked colors (22 gauge steel)
- ▶ 36 stocked colors (.032 aluminum)
- ▶ 22 stocked colors (.040 aluminum)
- ▶ Galvalume Plus available

ASTM TESTS - FLUSH

- ▶ ASTM E330 tested 12" only
- ASTM 1592
- ASTM E283
- ASTM E331
- AAMA 501.1-05

FLORIDA BUILDING PRODUCT APPROVALS

Please refer to pac-clad.com or your local factory for specific product approval numbers for Flush panels.



^{**}Clip is available only on 12" panels.