Monthly Financial Reports



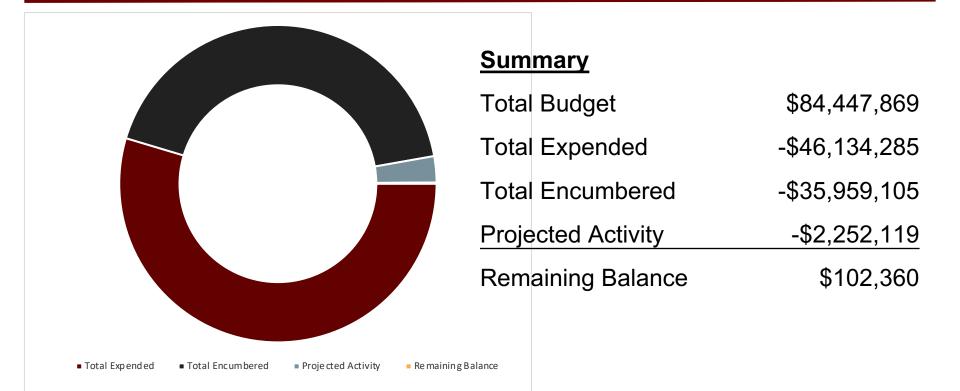
Arlington Public Schools Education That Empowers

Reports

- General Fund (Town Appropriation Ch. 70 State Aid + Local Contribution)
- Revolving and Special Revenue
- Grants
 - FY23 Entitlement Grants
 - COVID-19 Grants
 - E-Bus Grants

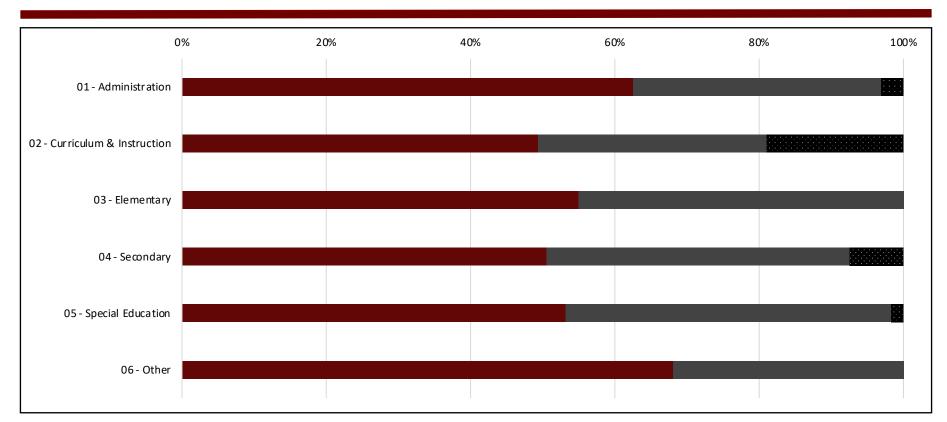
General Fund at a Glance





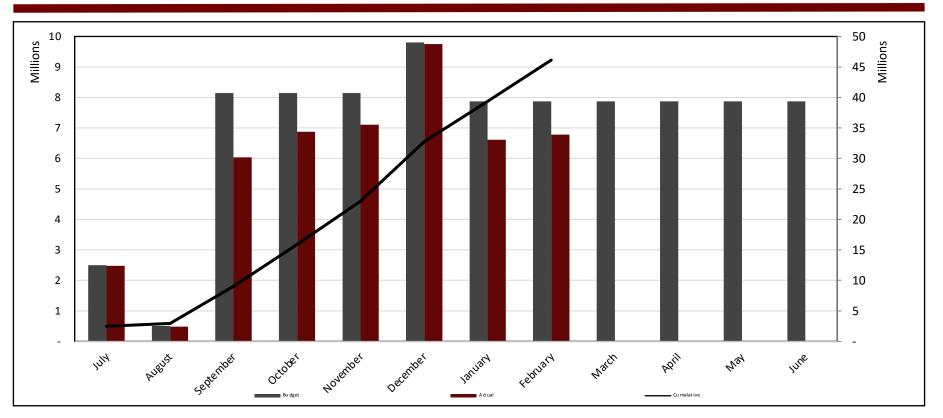
Budget vs. Actual by Budget Transfer Categories





Actual vs. Budget *Month by Month*





- Driving Factors



Object Description	2022	2023	\$ Chg	% Chg				
					33,000,000			
81112 - Teacher Salary &								
Wages	23,478,883	25,269,198	1,790,314	8%	32,500,000			_
81111 - Administration Sal &					~~ ~~ ~ ~ ~ ~ ~			
Wages	3,580,716	3,894,613	313,897	9%	32,000,000			
					31,500,000			
83201 - Tuition Other Schools	1,265,445	1,541,304	275,859	22%	01,000,000			
					31,000,000			
82103 - Power Electricity	630,148	801,101	170,953	27%				
					30,500,000			
85804 - Computer Software	598,893	715,906	117,013	20%	30,000,000			
85101 - Repro Paper Toner					30,000,000			
Supplies	34,562	70,333	35,771	103%	29,500,000		_	
81206 - Temporary Clerical								
Help	9,859	42,699	32,840	333%	29,000,000			_
82412 - Hvac Contracted					28,500,000			
Services	222,028	239,157	17,129	8%	20,300,000			
					28,000,000			
						2022	2023	
Total Top Variances	29,822,557	32,576,334	2,753,776	9%				

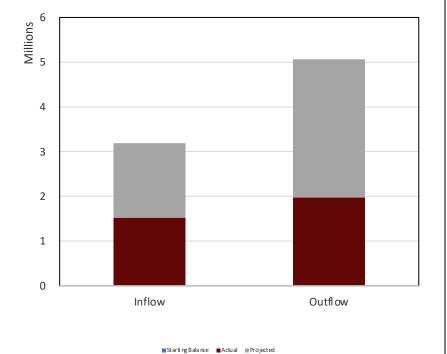
+ Driving Factors



					1,600,000 —		
Object Description	2022	2023	\$ Chg	% Chg			
					1,400,000 —		
82104 - Natural Gas	229,358.55	169,821.17	(59 <i>,</i> 537)	-26%	1,200,000 —		
85201 - Medical Surgical							
Supplies	81,914.46	21,656.90	(60,258)	-74%	1,000,000 —		
85103 - Instructional					800,000 —		
Materials	446,074.18	348,301.82	(97,772)	-22%			
					600,000 —	_	
82703 - Equipment Rental	115,936.78	6,797.75	(109,139)	-94%			
81204 - Extended Term Sub					400,000 —		
Teacher	462,508.20	318,457.52	(144,051)	-31%	200,000 —		
Tatal Company d Marianaa	1 227 014		(470 750)	250/			
Total Compared Variances	1,337,814	807,058	(470,756)	-35%		2022	2023

Special Revenue & Revolving *at a Glance*



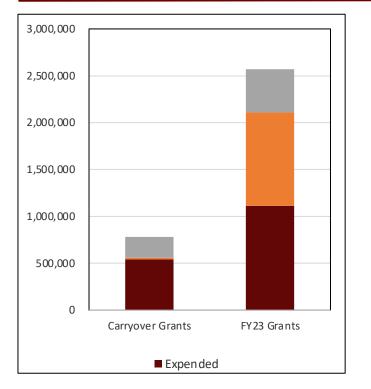


Summary

50,998 21,098 73,115
73,115
98,971
65,376
22,623
42,931
98,794
1

Grants at a Glance





Summary

- Total FY23 Awarded: \$2,568,897
- Prior Year Grants: \$780,141
- Total Reported Grants: \$3,349,038
- Total Expenditures: \$1,656,527
- Total Encumbrances: \$1,011,126

FY2023 Afghan Refugee Support to Schools Grant



Arlington Public Schools was awarded \$28,162 to "promote the academic performance and successful integration of Afghan newcomer students"

Budget Category	Line Item	Amount
Support Staff Salary	Instructional EL Support Specialist (Non-Clerical Para/Instr Asst)	
		13,000
Stipends	After School Math & Literacy Support Tutors	
		6,000
Professional Tech	Professsional development for teachers (Comprehensive Orton-Gillingham	
Services	Plus virtual training for 2 ELL staff)	3,000
Instructional Materials	Supplemental curriculum materials to support Afghan students	
		5,227
Software	RAZ KIDS ELL for general education classrooms with Afghan students	
		936
Total		
		28,163

Recommended Motions



Motion to approve the following budget transfer:

- Decrease Secondary budget category by \$405,000 to increase Other budget transfer category by \$405,000 to cover increased costs of Facilities.
- Decrease Secondary budget category by \$200,000 to increase Administration budget transfer category by \$200,000 to cover costs for the Digitization Project.
- Decrease Curriculum & Instruction budget by \$10,000 to increase Secondary Education budget category by \$10,000 to cover expenses for Gibbs and Ottoson Day.

Motion to accept Afghan Refugee Support to Schools Grant in the amount of \$28,163.